

# The Toronto Heschel School בית הספר על שם השל

Inspiring Jewish students to make a difference

# From Slavery to Freedom

Grade 5 Integrated Unit

JULILLY'S SEDER PLATE PROJECT





# Grade 5 Language Arts Underground to Canada



Final Project: A Seder Plate for Julilly

# ״בָּכֶל דוֹר וָדוֹר חַיָב אָדָם לִרָאוֹת אֶת עַצִמוֹ כִאִילוּ הוּא יָצָא מִמִצְרַיִם.״

Jewish tradition requires us to develop a deep understanding of what it means to be a slave and what it means to be free. On Pesach, we use the symbols on the Seder table to remember and re-experience our ancestors' life-altering journey that began in slavery and ended in freedom.

Slaves in the American South looked upon the Exodus from Egypt as their dream scenario. They longed for the sort of miraculous rescue that brought Bnei Yisrael from slavery to freedom. In fact, <u>Underground to Canada</u> opens with Julilly humming the song "Go Down Moses." If ספר שמות provided African-American slaves with a model of what liberation might be like, how might the symbols and rituals of the Pesach Seder offer a model for preserving their experiences of slavery, escape, and freedom?

Your task is to create a **Seder Plate** and **nath** that would enable Julilly and her companions to commemorate, celebrate, and transmit to future generations their underground journey from slavery to freedom.

Your Seder Plate should include:

- A plate
- Five symbolic items\*\* (artistically rendered), each of which in some way represents the experience of slavery, escape, rescue or freedom as depicted in <u>Underground to Canada</u>.

# Your הגדה should include:

## An Introduction/Welcome Statement

A brief statement (one to three sentences) that the leader might use to introduce Julilly's Seder, to welcome guests, and to establish the significance of what is being remembered and celebrated. This statement should include at least one reference to the Exodus from Egypt as described in ספר שמות.

# Explanations על שוּם מָה" Explanations

In the הגדה, the words "על שוּם מְה" are used to introduce Rabban Gamliel's explanations of the three most important items on the Seder table. Your הגדה will have five explanations (one for each item). Each explanation should include the following:

- A discussion of the symbolic meaning of the item you have selected: Why would Julilly have chosen to include this item on her Seder Plate? How does it represent her experience of slavery, escape, rescue and/or freedom?
- A quote from <u>Underground to Canada</u> which relates to the symbolic meaning of the item under discussion.
- ספר שמות quotes for at least two of the five symbols (explained in the next section).

### ספר שמות Connections

At least two of the five "עַל שוּם מָה" explanations mentioned above should include (in addition to a quote from <u>Underground to Canada</u>) a quote from <u>Underground to Canada</u>) a quote from which relates to the item and to what the item symbolizes. Your quotes should be presented in both Hebrew and English and should include an explanation of how they relate to the item on Julilly's Seder Plate.

\*\*Note: In selecting items for the Seder Plate, think about possible quotes from the novel and from our bound of the Seder Plate, think about possible quotes from the novel and from our bound of the seder Plate, think about possible quotes from the novel and from our bound of the seder Plate, think about possible quotes from the novel and from our bound of the seder Plate, think about possible quotes from the novel and from our bound of the seder Plate, think about possible quotes from the novel and from our bound of the seder Plate, think about possible quotes from the novel and from our bound of the seder Plate, think about possible quotes from the novel and from the novel and from our bound of the seder Plate, think about possible quotes from the novel and from the novel and from the novel and the seder plate.

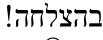
## (Conclusion) נְרְצְה

A paragraph which discusses the following question:

Now that you have studied ספר שמות and <u>Underground to Canada</u>, what do you understand that you did not understand before about what it means to be a slave *and* what it means for someone who has been enslaved to become free?

For Extra Credit: Create a cover for your הגדה.

I hope you enjoy this project and find it meaningful.



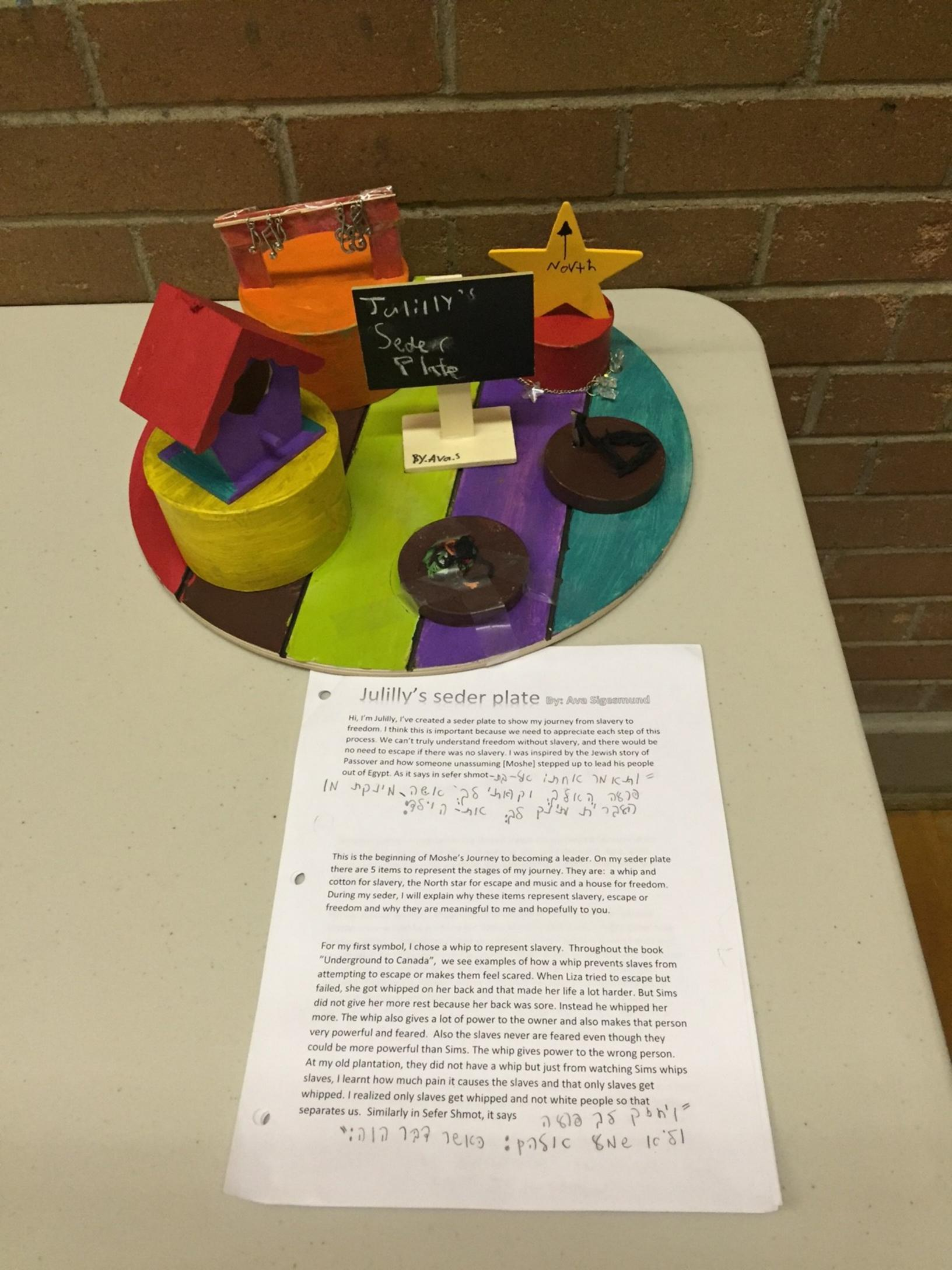


# Project Checklist

Initial each item as you complete the task(s) described.



 I have read the project assignment carefully so that I understand exactly what is expected.
 I have written down my questions in my notebook so that I can ask Moreh Dan about anything that is not clear to me.
 I have reviewed both <u>Underground to Canada</u> and <b>ספר שמות</b> , reflecting on the themes that the two texts have in common.
 I have brainstormed a list of possible symbols that could be included on my Seder Plate.
 I have chosen <u>five</u> items to include on my Seder Plate that relate to <u>Underground to Canada</u> (bearing in mind that I need to find related quotes from both <u>Underground to Canada</u> and <b>ספר שמות</b> ).
 I have written explanations of how each item on my Seder Plate symbolizes the experience of slavery, escape/rescue or freedom, as depicted in <u>Underground to Canada</u> .
 For each of the <b>five</b> items, I have found a quote from the novel which relates to the item and to what it symbolizes.
 For at least <u>two</u> of the five items, I also have found a quote from ספר שמות which relates to the item and have explained the connection.
 I have created a Seder Plate containing the five symbolic items I have selected.
 I have written a brief Introduction/Welcome Statement which includes at least one reference to ספר שמות
 I have written a concluding paragraph sharing what I have learned about what it means to be a slave and what it means for someone who has been enslaved to become free.
I have revised and edited my הגדה and have handwritten or typed a good copy.





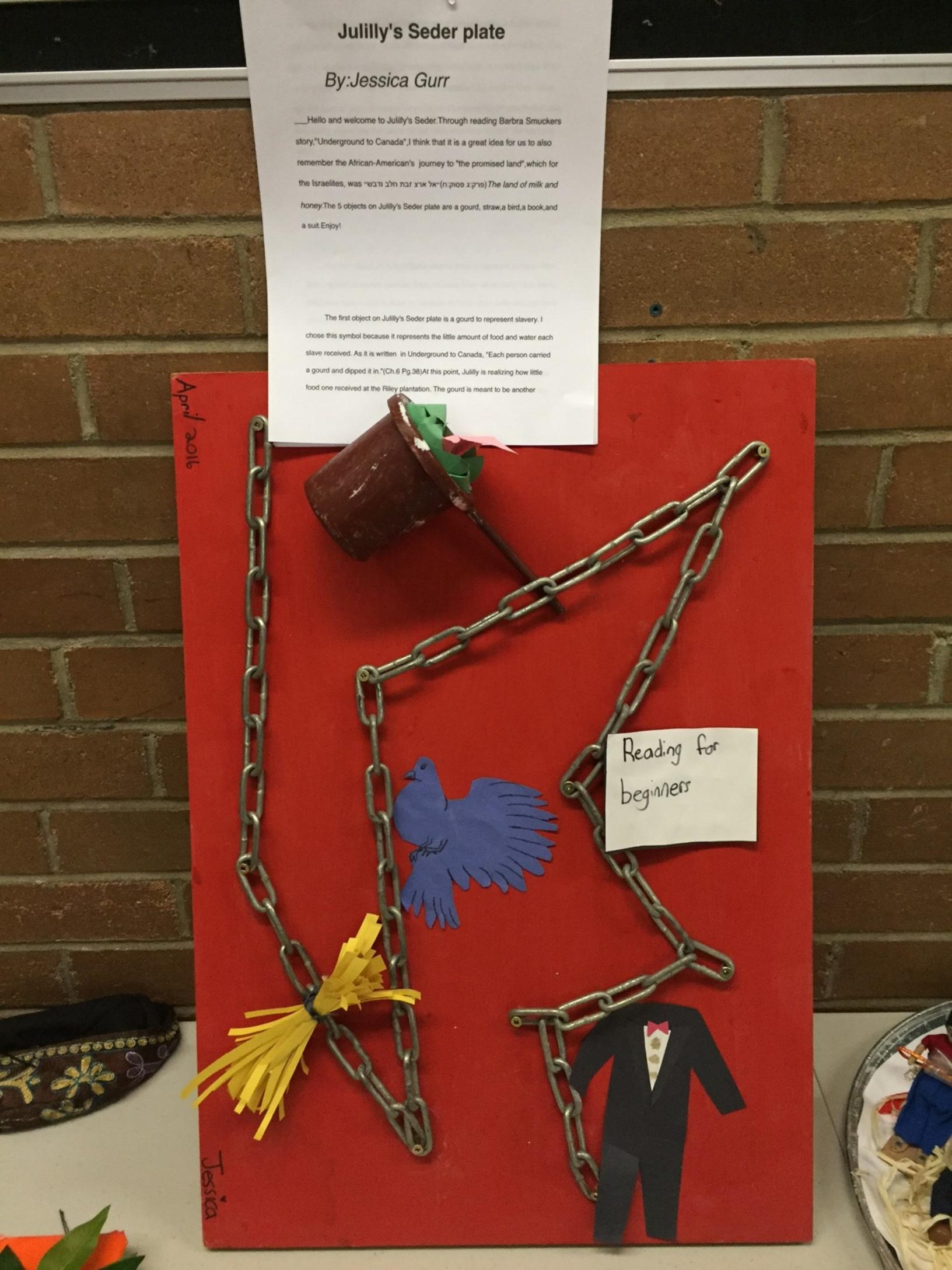


JULILLY'S SEDER PLATE PROJECT BY EMMANUELLA GLADMAN Welcome to Julilly's Seder, tonight we will discuss two different stories about a sylveny to freedom. After reading the novel Underground to Canada. I Welcome to Julilly's Seder, tonight we will discuss two different stories about journey from slavery to freedom. After reading the novel Underground to Canada, I experience as slaves in the Southern Units Journey from slavery to freedom. After reading the novel Underground to Canada, I states and found many ways to connect this story to the story of Exodus. As it is written Ilearned a lot about the African-American experience as slaves in the Southern United States and found many ways to connect this story to the story of Exodus. As it is written worked hard picking cotton. I designed a Seder Plate to represent the Underground to the Israelites were forced to work hard in the fields just like how the American slaves worked hard picking cotton. I designed a Seder Plate to represent the Underground to canada story and the five objects I chose to represent slavery, escape, and freedom worked hard picking cotton. I designed a Seder Plate to represent the Underground to are, a whip and cotton for siavery, Bloodhounds and the North Star for escape, and freedom Canada story and the five objects I chose to represent slavery, escape, and freedom Canada for freedom. I hope you enjoy my project. Canada for freedom. I hope you enjoy my project.


My first object is a whip. I think that Julilly would have put a whip an her seder to represent slavery because of the many times when there were whippings My first object is a whip. I think that Julilly would have put a whip an her seds throughout the story. Here are a few examples. One day when Liza and Julilly were plate to represent slavery because of the many times when there were whippings picking cotton, they heard a loud cry from the other end of the cotton row. They saw throughout the story. Here are a few examples. One day when Liza and Julilly were Sims whipping an old man. Liza told the story of her attempt at escaping and describ Sims whipping an old man. Liza told the story of her attempt at escaping and described when he caught her. When traveling to the Riley Sims whipping an old man. Liza told the story of her attempt at escaping and described her so hard when he caught her. When traveling to the Riley were slow. Finally how Sims whipped her so hard when he caught her. When traveling to the Riley gets whipped herself in U.T.C when she was listening to Massa Ross. It says "Get to" plantation, Adam, Ben, and Lester were whipped because they were slow. Finally Juliii work you nigger girl. he shouted. His whip slashed down across her back." This quote describes when Moshe saw an Egyptian whip an Israelite. Tthink these two quotes connect to each other because each is experiencing whipping for the first time.


My second object is bloodhounds. I think that Julilly would have put bloodhounds of the many times when bloodhounds My second object is bloodhounds. I think that Julilly would have put bloodhounds are mentioned in U.T.C. One example is when the bloodhounds let out a velo when they on her seder plate to represent escape because of the many times when bloodhounds find out that Julilly and Liza had reached Canada. Another example is right when they are mentioned in U.T.C. One example is when the bloodhounds let out a yelp when they liza. Adam. and Liza had reached Canada. Another example is right when Julilly, some nights they could hear the barking of find out that Julilly and Liza had reached Canada. Another example is right when Julilly, the bloodhounds. My final example is when Adam and Lester are caught. It is written in Liza, Adam, and Lester started their journey, some nights they could hear the bloodhounds. My final example is when Adam and Lester are caught. It is written in hound dogs entered the safety the bloodhounds. My final example is when Adam and Lester are caught. It is written in of the sun drenched barn." (ch.12 p.79) Similarly to in Sefer Shmot where it says U.T.C "It didn't seem real when the yelping noise of the hound dogs entered the sa of the sun drenched barn." (ch. 12 p. 79) Similarly to in Sefer Shmot where it says quotes relate because in U.T.C Liza and Julilly can hear that the bloodhounds caught This quote describes when Pharoh is chasing after the Israelites. I think that these two Lester and Adam and in Sefer Shmot the Israelites can hear that the bloodhounds caught sound of Pharoh and Quotes relate because in U.T.C Liza and Julilly can hear that the bloodhounds caught his horse chasing them.

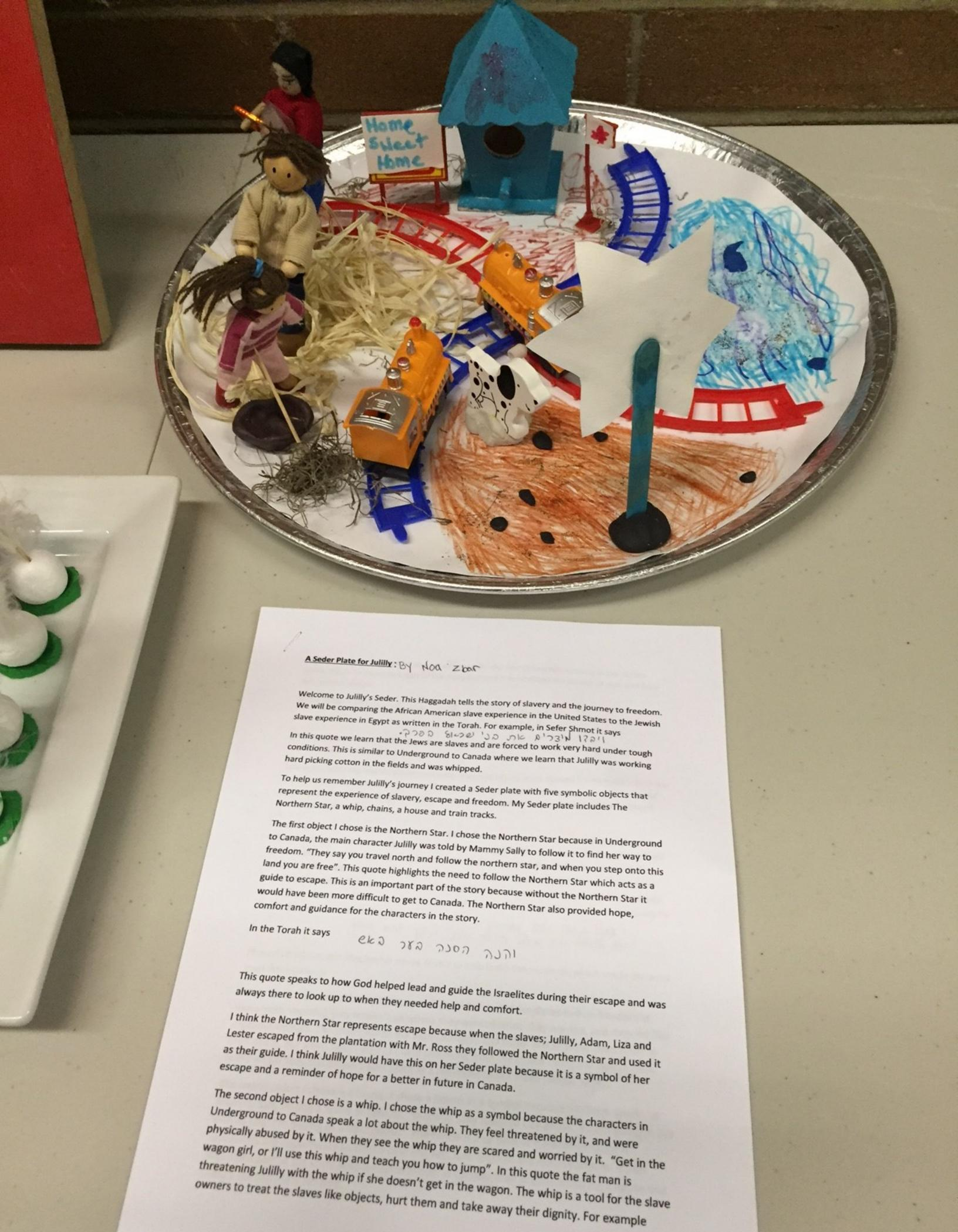
Sefer Shmot the Israelites can hear the sound of Pharoh and

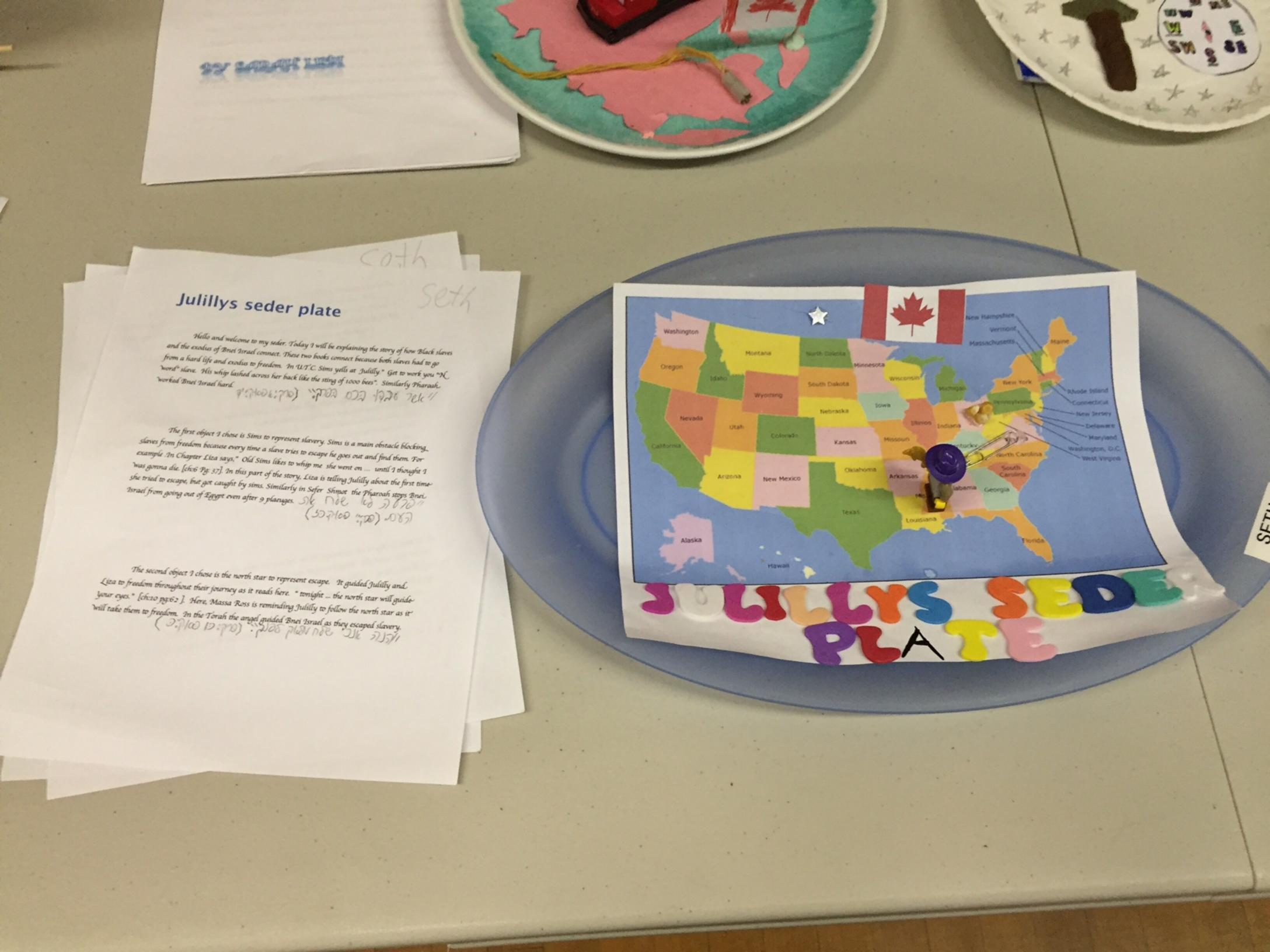




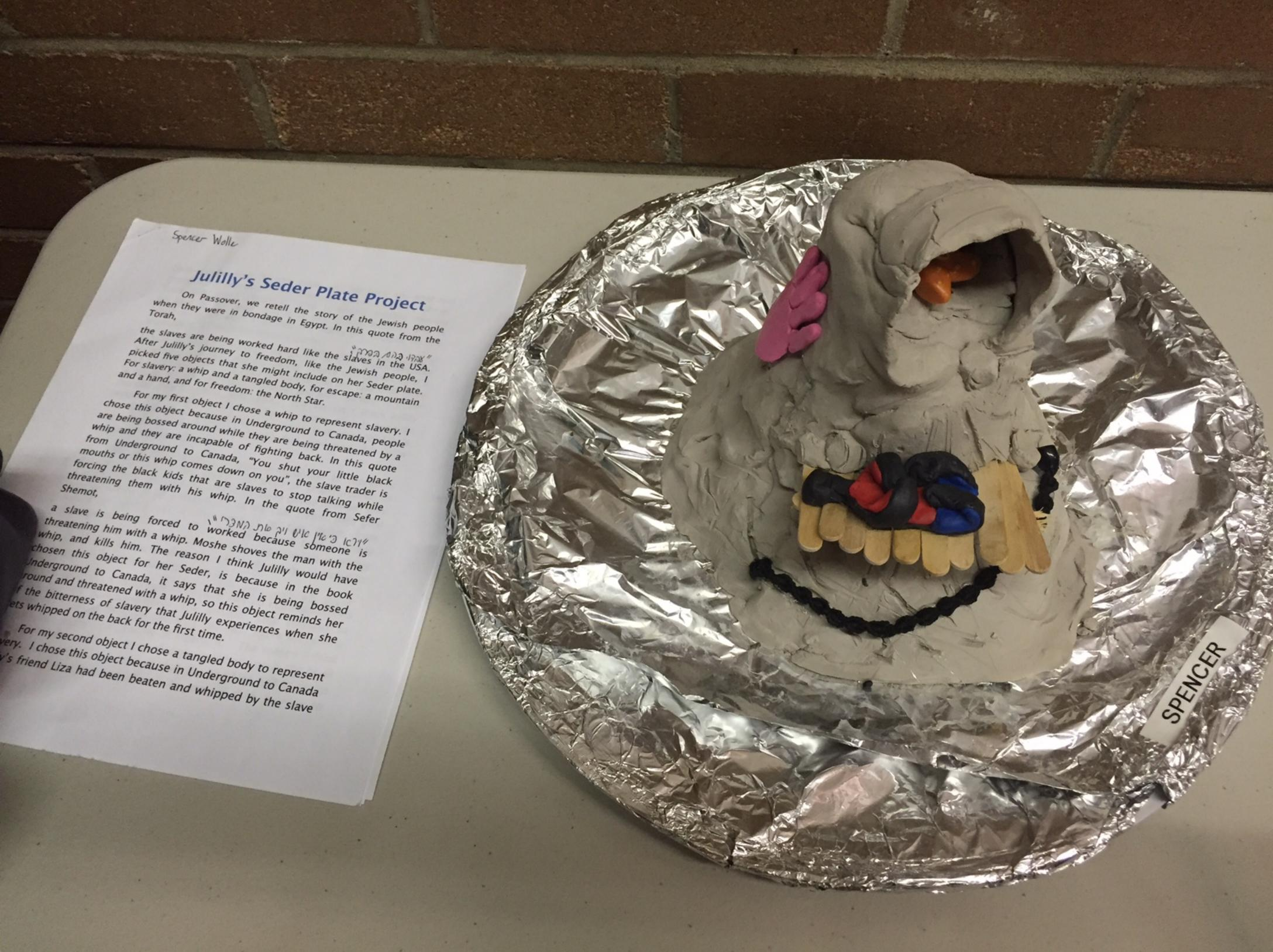












## Julilly's Seder Plate by: Grade 5 Student (name deleted)

#### Introduction

Hi my name is Jullily I would like to welcome all of you to remember the story Underground to Canada—my story of slavery to freedom. Underground to Canada is a story about the slavery in Mississippi, as it is written in the Torah,

(And they set upon us taskmasters.)

Today I hope we will remember the suffering of us slaves and be thankful for the freedom we have been given. I have made a Seder plate with five objects, each object symbolizes the some things that has happened to me during my escape to Canada.

## צל שום מה?

On my Seder plate there are five objects: a chain, a sack, a clay bloodhound, a clay Ohio River and a map of st.catharines. The first object is a chain. I chose chains because it was the chains that brought Adam Lester and Ben to the plantation, and it was the chains that killed Adam. When Adam Lester and Ben where chained to the wagon, in my eyes "the chain became a silver snake." Like the Israelites in Egypt we are chained to our work by slavery. As the Torah says

(And Egypt worked the Israelites brutally)

My second object is a sack. The sack symbolizes the time that Liza and I were hidden in sacks and stowed away on the Mayflower. It also symbolizes the many hours that we sat in sacks while on wagons heading to freedom. To me the sack symbolizes escape because I hid in a sack so the slave hunters wouldn't find me escaping. Liza and I hid in sacks, as

it says in our story, "and the girls stepped in to the sacks." This reminds me of when Yocheved hid her baby Moses from the Egyptians.

(And she hid him three months)

The third object I chose for my Seder plate is a bloodhound. The bloodhounds symbolize escape to me, because the bloodhounds found Lester and Adam trying to catch some fish while we were trying to escape to Canada. Liza and I heard "the hound dogs splashing into the water. The bloodhounds were like the horses of Pharaoh that were chasing the Israelites."

(Egypt ran after the Israelites with every horse and carriage of Pharoah, and caught up to them camped by the water)

My fourth object on my Seder plate is the Ohio River. I chose the Ohio River because the Ohio River was both an obstacle and a path to Canada. We also met Jeb brown there, he took us across the river. And helped us get ready for the rest of the journey as his wife Ella got us ready to move on she said "Jeb figures to get you across the Ohio river tonight. The Ohio River was like the Red sea and Jeb brown was our Moses in the Torah.

(The Israelites went in the middle of the water, on dry land.

For them, the water was a wall)

My last object is a map of St.catharines. St.catharines symbolizes freedom to me, because that's where most escaping slaves go to when they are free. On the way to the place we where going to stay I saw that "on the streets of St.catharines were many black folks." St. Catherines was like the promised land, the land of milk and honey. Just like the Torah says,

ְוָהָנָה כִי-יְבִיאֲדְּ יְהוָה אֶל-אֶרֶץ הַכְּנַעֲנִי וְהַחָתִּי וְהָאֱמֹרִי וְהַחָוִּי וְהַיְבוּסִי,

# אֲשֶׁר נִשְׁבַּע לַאֲבֹתֶיךּ לָתֶת לָדְ, אֶרֶץ זָבַת חָלָב

(And God will bring us to land of the Canani, the Chiti, the Amori, the Chivi, and the Yevusi, that God promised to your ancestors, a land of milk and honey)

### Conclusion

At the beginning of this project I really didn't know much about slavery. I did not know that Quaker Abolitionist were the ones that got escaping slaves to safe places to stop and rest, or got the slaves across rivers. I thought that the Underground Railroad was actually a railroad. Now that I have read the book, Underground to Canada I know that the Underground Railroad was actually a community of people. During the reading of Underground Railroad was actually a community of people. During the reading of I learned about the two midwifes שיפרה ופועה. I thought that they were like the Quaker Abolitionists because they risked their lives to save the baby boys that where born to the Israelites, and the Quakers risked there lives to help the escaping slaves. Next year I hope all people will have equal right, and I hope you do to.

# הסדר של ג'ולילי Julily's Seder


Ву


A Book of slavery and freedom
A book for People black and white
For People who are slaves and people who are free
A book for rich and poor
A book for everyone

Slaves in America

Jews in Egypt

Different but the same





This Seder isn't only to remember the slaves in America. This Seder is also to remember the exodus of the Jews from Egypt.

One of the most distinguished aspects of the Seder is the Seder plate. This plate is shaped like the eastern part of the U.S. because that is the part of U.S. that Julily and Liza were in. On the Seder plate there are 5 items: a beet, a miniature ladder, maple syrup and water. Each item represents something. For all the items there is a quote from Underground to Canada and from ספר שמות ספר.

#### The Beet:

The beet reminds us the blood the slaves shed in Egypt and in America. It also reminds about the first plague: blood.

In ספר שמות God said to Moshe:

אֱמֹר אֶל-אַהֲרֹן קַח מַשְּׁךְּ וּנְטֵה-יָדְדְּ עַל-מֵימֵי מִצְרַיִם עַל-נַהֲרֹתָם עַל-יְאֹרֵיהֶם וְעַל-אַנְמִיהֶם וְעַל-אַנְמִיהֶם וְעַל-אַנְמִיהֶם וְעַל-אַנְיִם מְשְׁדְּ וּנְטֵה-יָדְדְּ עַל-מֵימֵי מִצְרַיִם, וּבָעֵצִים וּבָאֲבָנִים Say to Aharon, take your staff and stretch your hand over the waters of Egypt, over the streams, over their rivers, and over their lakes, and over their pools of water – it will be turned into blood. And the blood will be in all the land of Egypt, and in the trees and in the rocks.

In the book <u>Underground to Canada</u>, Liza said "The Massa grabbed that book and threw into an open fire. Then he said "no nigger of mine is goin' to get the uppity and try to read". Then he tied my daddy's hand to a tree and stripped him to the waist. Then he got his whip and gave him 50 lashes. I had to watch. His blood ran all over the ground. I loved my daddy."

#### The Cotton Ball

The cotton ball reminds us of the work that our ancestors did in Egypt and in America.

The slaves in America actually picked the cotton. In Egypt the slaves didn't actually pick cotton, we are just using it as a metaphor for their work.

In the Underground to Canada the slaves pick cotton too. "Julily had been picking cotton for three years now. The overseer at Massa Hensen's always said how good she was – not breaking the branches off the stalks when she pulled off the blossoms."

The slaves in ספר שמות also had hard work and got whipped too.

וַיְהִי בַּיָּמִים הָהֵם, וַיִּגְדַּל מֹשֶׁה וַיֵּצֵא אֶל-אֶחָיו ,וַיַּרְא, בְּסִבְלֹתָם ; וַיַּרְא אִישׁ מִצְרִי, מַכֶּה אִישׁ-עִבְרִי מֵאֶחַיו.

And in those days Moshe grew up and went out to see his brothers and he saw their suffering and he saw a Egyptian slave master hitting a Jewish slave, from his brothers.

#### The ladder:

The ladder represents the climb to freedom. In ספר שמות Moshe had to climb a mountain to get the Torah.

בּ וֶהְיֵה נָכוֹן, לַבּקֶר; וְעָלִיתָ בַבּקֶר אֶל-הַר סִינַי, וְנִצַּבְתָּ לִי שָׁם עַל-רֹאשׁ הָהָר In the morning you will climb up Mount Sinai and you will stand before me on the top of the mountain.

This has to do with freedom because free people need their own laws.

The slaves in America had to secretly run away to freedom.

In their journey on the Underground to Canada: "The day's and nights strung together for Julily, Liza, Lester and Adam like looped rope without an end," or ladder without an end.

#### Maple syrup:

The maple syrup reminds us of the sweet taste of that the Jews also felt when left Egypt. The manna that the Jews ate in the dessert could also be sweet.

As it says in ספר שמות,

וַיִּרְאוּ בְנֵי-יִשְׂרָאֵל, וַיֹּאמְרוּ אִישׁ אֶל-אָחִיו מָן הוּא--כִּי לֹא יָדְעוּ, מַה-הוּא ; וַיֹּאמֶר מֹשֶׁה, אֲלֵהֶם, הוּא הַלֵּחֵם, אֲשֵׁר נַתַן יִהוָה לַכֶם לָאַכִּלָה.

Bnei Israel saw and they said person to person its "man" because they didn't know what it was. Moseh said to them it is the bread that God gave to you to eat.

Actually "מה" means "מה" which means "what?". The מח can taste like whatever you want! This shows that everyone tastes a different freedom.

The maple syrup also represents Canada where everyone was free!

When they finally arrived in Canada, Julily said: "Liza," Julily shook her friend again.

"We are in Canada, we are free, and that means not havin' to hide no more"

#### Water:

The water reminds us of the rivers that helped us get to Canada. Let's also remember that God parted the sea when the Jews needed to cross.

וַיֵּט מֹשֶׁה אֶת-יָדוֹ, עַל-הַיָּם, וַיּוֹלֶךְ יְהוָה אֶת-הַיָּם בְּרוּחַ קָדִים עַזָּה כָּל-הַלַּיְלָה, וַיָּשֶׁם אֶת-הַיָּם לֵחַרַבָּה ;וַיִּבָּקעוּ, הַמַּיִם . Moshe put his hand out on the water, and God parted the sea with a strong eastern wind all night, and turned the water to land, and the water parted.

In the Underground to Canada, this was Julily's regular routine: "When they heard dogs barking or saw men on horseback, they waded through the water soaked land of the swamps."

#### The Four Questions

Another fun part of the Seder is when the youngest child sing the four questions

Why is this night different from all other nights?

On all other nights we tell happy stories

On this night we tell the sad story of slavery

On all other nights we drink any drinks we please

On this night we only drink water

On all other nights we have circle plates in the centre of the table

On this night we have a weird plate

#### Nirtzah

Now that I have read and studied Sefer Shemot and Underground to Canada I have learned freedom is also hard. That when you are free life isn't as care free as people think it is. I also learned that a slave that is free sometimes would rather be a slave again. When the Jews left Egypt and were in the desert they complained and said they would rather die in Egypt than in the desert.

<b>Grade 5 Novel Study</b>
Language Arts



# Julilly's Seder Plate / Haggadah Rubric 2016

Criteria	1 Does Not Meet	2 Approaching	3 Meets	4 Exceeds
	Expectations	Approaching Expectations	Expectations	Expectations
All elements are	•	•	•	-
included (intro, 5				
symbols,				
conclusion)				
Symbols match				
closely with either				
slavery, escape, or				
freedom				
Reason for symbol				
choice is clearly				
explained				
UTC quote is well-				
chosen and				
connection is				
clearly explained				
Sefer Shmot quote				
is well-chosen and				
connection is				
clearly explained				
Sefer Shmot quote				
in Introduction				
matches the theme				
of the project				
Conclusion shows				
insight into the				
experience and				
meaning of מעבדות לחרות				
Grammar and				
Spelling are				
accurate and show				
evidence of peer				
revision/editing				

Mark and Comments on back...

	rade 5 Novel Study Inguage Arts	Name:	Heschel School
<u> </u>	Comments:		

Comments:					
verall Mark:					



# **Grade 5 Julilly Seder Plate Self-Marking Rubric**

Criteria	Level 1 (Does	Level 2	Level 3	Level 4
	not meet	(Approaching	(Meets	(Exceeds
	expectations)	Expectations)	Expectations)	Expectations)
Use of materials		•	I used a variety of materials in this project	
			The materials used relate to the idea they represent in some way	
Creativity			The way I expressed each symbol was creative and innovative	
			The way I arranged the symbols on the "plate" was creative and innovative	
Use of time			I used my time wisely and constructively both at home and inclass	
Process			I worked productively independently	
			I collaborated with peers and accepted their help	
Concept			My concept was creative and not too literal	
			I thought "outside the box" when generating my concept	



Seder Plate		
	Choice of symbols shows understanding and creativity.	
Seder plate shows creativity and care.		

זגדה	הגדה			
	contains all of the required elements.			
	Symbolic meaning of each item on the Seder plate is explained effectively.			
	Quotes from <u>Underground to Canada</u> and ספר שמות are relevant and meaningful.			
	Conclusion shows insight into the experience and meaning of מעבדות לחרות.			
	is well-edited (i.e., there are few or no spelling or grammatical errors).			

Comment:		
----------	--	--